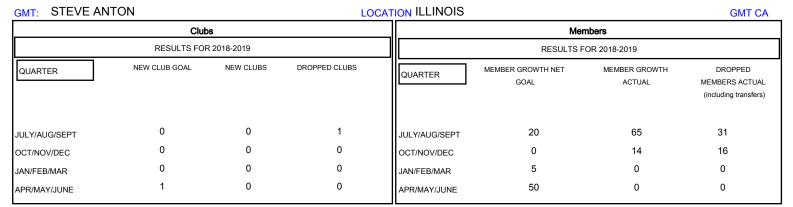
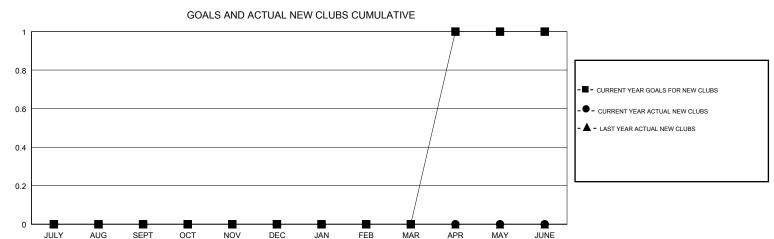


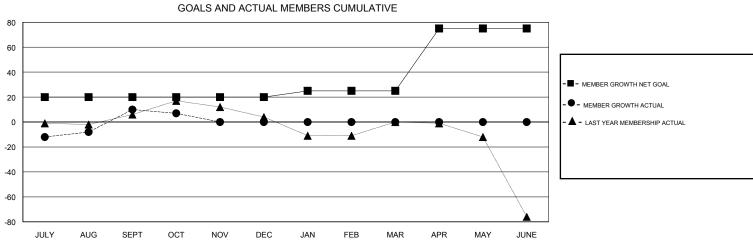
MONTHLY MEMBERSHIP PROGRESS REPORT

District 1 BK

Results as of: 10/31/2018







DROPPED CLUBS: 1 DROPPED MEMBERS	24 CLUBS OF 67 ADDED 1 OR MORE NEW MEMBERS	GENDER DISTRIBUTION MALE 1,541 (78.42%) FEMALE 424 (21.58%) Women Percentage Fiscal Year Goal: 23%
DECEASED 6	CLICK HERE FOR CUMULATIVE	TOTAL FAMILY UNIT MEMBERS 286
CLUB CANCELLED 0 OTHER 41	MEMBERSHIP DATA	FAMILY MEMBERS PAYING HALF 146
TOTAL 47		